Understanding ESEA Data Files

July 13, 2012

This webinar is available at:

http://www.p12.nysed.gov/esea-waiver/

Where Can I See My Data?

Districts and charter schools can see the ESEA identification data in the IRS portal at:

http://www.p12.nysed.gov/irs/irs-portal/

List of Files Posted

The following ESEA identification related files have been posted to the IRS portal. Look for files with the ESEA Prefix.

- 1) ESEA Accountability Status for 2012-13.xls
- 2) ESEA Focus Charters Identification.xls
- 3) ESEA Focus Districts Identification.xls
- 4) ESEA Focus Schools Identification Below Cutpoints.xls
- 5) ESEA Focus Schools Identification Lowest Achieving.xls
- 6) ESEA Priority Schools Identification.xls
- 7) ESEA Reward Schools Identification.xls
- 8) ESEA Student Growth Percentile for Districts.xls
- 9) ESEA Student Growth Percentile for Schools.xls
- 10) ESEA District SGP Files 2010.xls
- 11) ESEA District SGP Files 2011.xls
- 12) ESEA 2009-10 Revised Performance Indices.xls
- 13) ESEA 2010-11 Revised Performance Indices.xls
- 14) ESEA Waiver Data Dictionary.xls

Sample IRS Portal Screenshot

7232	UIAS Simultaneous Enrollments audit XLS 2012-06-06	File	Description	PM	AM	
7229	UIAS False Transfers audit PDF 2012-06-06	Download File	Show Description	06/06/2012 02:12 PM	07/11/2012 12:00 AM	
4891	Teacher ID file 2012-revised 5-14-2012	Download File	Show Description	05/16/2012 04:07 PM		
7228	UIAS False Transfers (Across Years) audit XLS 2012-06-06	Download File	Show Description	06/06/2012 02:02 PM	07/11/2012 12:00 AM	
11636	ESEA Focus Districts Identification xls	Download File	Show Description	07/09/2012 10:04 AM		07/10/2012 11:46 AM
108	LEA Goals for Student Outcomes (RTTT)	Download File	Show Description	09/23/2011 01:36 PM		
7235	2011-12 Limited English Proficient Counts for Title III LEP Allocations	Download File	Show Description	06/08/2012 11:18 AM		
7238	2010-11 Graduation Rate and Diplomas Awarded and Aspirational Performance Measure (APM)	Download File	Show Description	06/08/2012 05:42 PM		
11642	ESEA 2009-10 Revised Performance Indices.xls	Download File	Show Description	07/09/2012 11:11 AM		07/10/2012 11:53 AM
11640	ESEA Student Growth Percentile for Districts.xls	Download File	Show Description	07/09/2012 10:54 AM		07/10/2012 11:49 AM
11641	ESEA Student Growth Percentile for Schools.xls	Download File	Show Description	07/09/2012 11:01 AM		07/10/2012 11:45 AM
11645	ESEA District SGP Files 2010.xls	Download File	Show Description	07/09/2012 12:04 PM		07/10/2012 11:51 AM
11646	ESEA Waiver Data Dictionary	Download File	Show Description	07/09/2012 12:35 PM		07/11/2012 11:08 AM
11643	ESEA 2010-11 Revised Performance Indices.xls	Download File	Show Description	07/09/2012 11:16 AM		07/10/2012 11:52 AM
11639	ESEA Reward Schools Identification.xls	Download File	Show Description	07/09/2012 10:50 AM		07/10/2012 11:49 AM
11647	ESEA District SGP Files 2011.xls	Download File	Show Description	07/09/2012 01:41 PM		07/10/2012 11:50 AM

File Descriptions

1) ESEA Accountability Status for 2012-13.xls

This file has the accountability status for the district/charter and all schools within the district for the 2012-13 school year. It also has columns that indicate the count of Focus schools a Focus district has to identify and tentative Choice status based on 2011-12 Title I Status.

2) ESEA Focus Charters Identification.xls

This file has the data elements used to identify Focus Charters.

3) ESEA Focus Districts Identification.xls

This file has the data elements used to identify Focus Districts (lowest achieving).

4) ESEA Focus Schools Identification Below Cutpoints.xls

This file has the data elements used to identify Focus schools in Focus Districts (solely because of Priority schools).

5) ESEA Focus Schools Identification Lowest Achieving.xls

This file has the data elements used to identify Focus schools in Focus Districts with lowest achieving groups.

6) ESEA Priority Schools Identification.xls

This file has the data elements used to identify Priority schools.

7) ESEA Reward Schools Identification.xls

This file has the data elements used to identify Reward schools.

File Descriptions Continued

8) ESEA Student Growth Percentile for Districts.xls

This file has the District's median SGP for each of the accountability groups for 2009-10 and 2010-11 school years and the un-weighted combined SGP for two years.

9) ESEA Student Growth Percentile for Schools.xls

This file has the school's median SGP for each of the accountability groups for 2009-10 and 2010-11 school years and the un-weighted combined SGP for two years.

10) ESEA District SGP Files 2010.xls

This file has student level SGP for the 2009-10 school year and indicates whether the student is on track to proficiency (for Level 1 and Level 2 students)

11) ESEA District SGP Files 2011.xls

This file has student level SGP for the 2010-11 school year and indicates whether the student is on track to proficiency (for Level 1 and Level 2 students)

12) ESEA 2009-10 Revised Performance Indices.xls

This file contains revised 2009–10 Performance Indices calculated using the new ESEA methodology that includes student growth at the elementary/middle level and revised Regents cut points at the secondary level.

13) ESEA 2010-11 Revised Performance Indices.xls

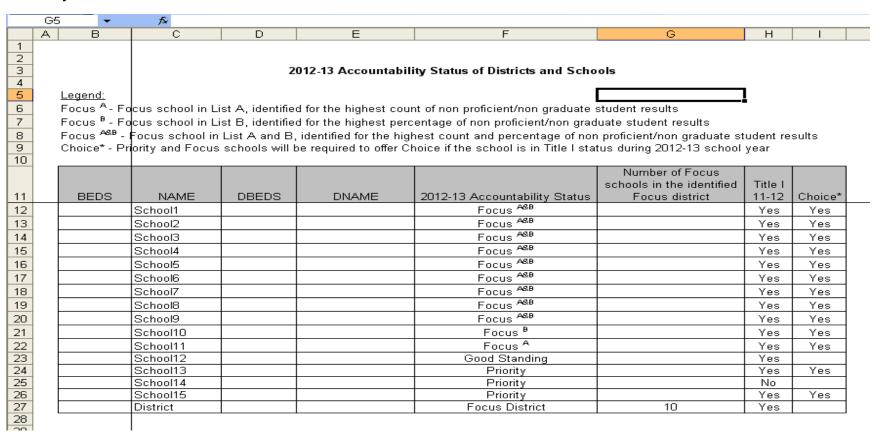
This file contains revised 2010–11 Performance Indices calculated using the new ESEA methodology that includes student growth at the elementary/middle level and revised Regents cut points at the secondary level.

14) ESEA Waiver Data Dictionary.xls

This file provides descriptions to the data elements used in the various identification files, and the District SGP files.

ESEA 2012-13 Accountability Status File

This file has the accountability status for the district/charter and all schools within the district for the 2012-13 school year. It also has columns that indicate the count of Focus schools a Focus district has to identify and tentative Choice status based on 2011-12 Title I Status.

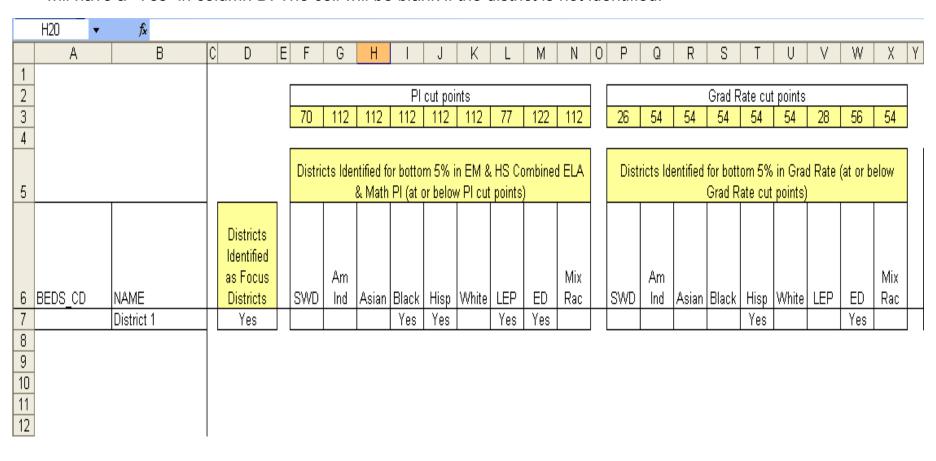


Files will be Viewable Depending on District/Charter's Accountability Status

	Accountability Status of District/Charter									
Name of the file listed in Portal	Districts in Good Standing	Charters in Good Standing	Focus Districts (Lowest achieving)	Focus Districts (Solely because of Priority Schools)	Focus Charter					
1) ESEA Accountability Status for 2013.xls	Yes	Yes	Yes	Yes	Yes					
2) ESEA Focus Charters Identification.xls		Yes			Yes					
3) ESEA Focus Districts Identification.xls	Yes		Yes	Yes						
4) ESEA Focus Schools Identification Below Cutpoints.xls				Yes						
5) ESEA Focus Schools Identification Lowest Achieving.xls			Yes							
6) ESEA Priority Schools Identification.xls	Yes	Yes	Yes	Yes	Yes					
7) ESEA Reward Schools Identification.xls	Yes	Yes	Yes	Yes	Yes					
8) ESEA Student Growth Percentile for Districts.xls	Yes		Yes	Yes						
9) ESEA Student Growth Percentile for Schools.xls	Yes	Yes	Yes	Yes	Yes					
10) ESEA District SGP Files 2010.xls	Yes	Yes	Yes	Yes	Yes					
11) ESEA District SGP Files 2011.xls	Yes	Yes	Yes	Yes	Yes					
12) ESEA 2009-10 Revised Performance Indices.xls	Yes	Yes	Yes	Yes	Yes					
13) ESEA 2010-11 Revised Performance Indices.xls	Yes	Yes	Yes	Yes	Yes					
14) ESEA Waiver Data Dictionary.xls	Yes	Yes	Yes	Yes	Yes					

ESEA Focus District Identification File

This file has the data elements used to identify Focus Districts (lowest achieving). Identified districts will have a "Yes" in column D. The cell will be blank if the district is not identified.



ESEA Focus Schools Identification Lowest Achieving File

This file has the data elements used to identify Focus schools in Districts with lowest achieving groups. Focus schools identified for count of non proficient/non graduate students (List A) is indicated with "Focus" in column G; schools identified for percentage of non proficient/non graduate students (List B) is similarly indicated in column H. The school is not identified if both the columns are blank. Districts where SED has not identified a Focus school will be indicated with "District to identify one school of choice" in columns G and H. Columns J to AB has the identified groups.

	A21	-	f _x										
	Α	В	С	D	E F	G	Н	I J	K	L	M	N	0
1		•		•									
2													
3													
4													
- 5													
6													
								Distric	ct Ident				EM & H
7						Focus	Schools			Math	PI (at o	r below	PI cut p
8		NAME	DBEDS	DNAME	2011-12 Title I	List A - Based on count of non proficient/non graduate student results	List B - Based on percentage of non proficient/non graduate student results	SWD	Am Ind	Asian	Black	Hisp	White
9		School1			No	Focus	Focus	Yes			Yes		
1		School2			Yes		Focus	Yes			Yes		
1		School3			Yes	Focus		Yes			Yes		
1.		School4			Yes	Focus	Focus	Yes			Yes		
1		School5			Yes	Focus	Focus	Yes			Yes		
1.		School6			Yes	Focus	Focus	Yes			Yes		\sqcup
1:		School7			Yes	Focus		Yes			Yes		\perp
1		School8			Yes		Focus	Yes			Yes		
1		School9			Yes			Yes			Yes		\perp
1		School10			Yes			Yes			Yes		

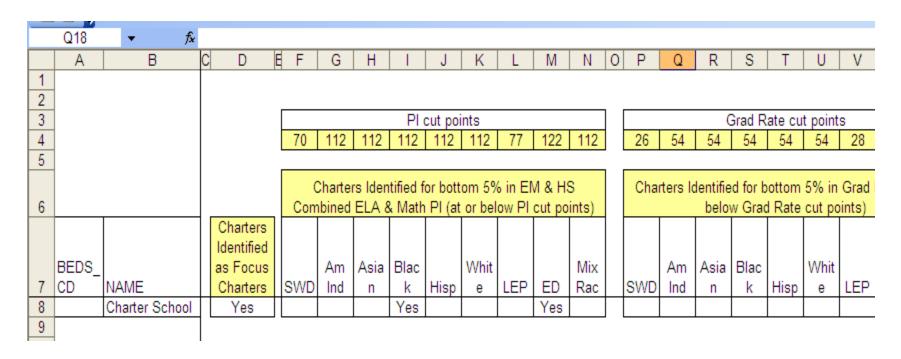
ESEA Focus Schools Identification Below Cut Points File

This file has the data elements used to identify Focus schools in Focus Districts (solely because of Priority schools). Schools with accountable groups below the Focus district cut points are indicated with "Focus" in column G. The school is not identified if column G is blank. Identified groups are indicated with "Yes" in columns I to Z.

	N20	-	f₃																
	Α	В	С	D	E	F	G	H I	J	K	L	M	N	0	Р	Q	R	S	Т
1																			
2	Note: 1	This file has	Focus s	chools ide	entified in	ı di	stricts with	Priority	schoo	ls. Sch	nools w	ith gro	ups at o	or belo	w cutp	oints a	re ident	ified.	
3																			
4										PI cu	t point	for Fo	cus Dis	tricts				G	rad Rat
5								70	112	112	112	112	112	77	122	112	26	54	54
6																			
_								2010-	2010-11 EM and HS Combined ELA & Math PI at or below										
7		1			1	1			cut point								2006 4 yr		
					2011-														
	BEDS				12 Title		Focus		Am							Mix		Am	
8	CD	NAME	DBEDS	DNAME	I		Schools	SWD	Ind	Asian	Black	Hisp	White	LEP	ED	Rac	SWD	Ind	Asian
9		School1		District1	Yes		Focus	Yes											
10		School2		District1	Yes		Focus								Yes				
11		School3		District1	Yes		Focus	Yes							Yes				
12		School4		District1	Yes		Focus							Yes					
13		School5		District1	Yes														
14		School6		District1	Yes	1													
15		•		•	•	•				•	•	•			•	•			

ESEA Focus Charter Identification File

This file has the data elements used to identify Focus Charters. Identified charter school will be indicated with "Yes" in column D. The charter is not identified if column D is blank. Identified groups are indicated with "Yes" in columns F to X



ESEA Priority Schools Identification File

This file has the data elements used to identify Priority schools. Identified schools will be indicated with "Yes" in column G. The reason for identification is indicated in column F. The school is not identified if column G is blank.

	טבט	•	/~						
	Α	В	С	D	Е	F	G	Н	
1 2 3 4 5		PRIORITY	SCHOO	LS IDENTI	FIED F	OR 2012-13			
6	BEDS_	NAME	DBEDS	DNAME	2011- 12 Title I	Priority School identified for:	Priority School		- 11-12 DA Status as of 10-12
7		School1		District1	Yes	GR<60, 3Yrs	Yes		Restructuring (advanced) Comprehensive
8		School2		District1	Yes	EM, Low Achieving & Low Progress	Yes	1	Improvement (year 1) Comprehensive
9		School3		District1	Yes	PLA SIG	Yes	1	Restructuring (advanced) Comprehensive
10		School4		District1	Yes	HS, Low Achieving & Low Progress	Yes		Improvement (year 1) Comprehensive
11		School5		District1	Yes				In Good Standing
12		School6		District1	No				In Good Standing
13		School7		District1	Yes				In Good Standing
14		School8		District1	Yes				In Good Standing
15		School9		District1	Yes				Corrective Action (year 1) Comprehensive
16		School10		District1	Yes				Corrective Action (year 1) Comprehensive
17									

ESEA Reward Schools Identification File

This file has the data elements used to identify Reward schools. Identified schools are indicated with "HPerf" or "HProg" in columns F or G. The school is not identified if columns F and G are blank.

	124	1	▼	f _x										
	Α	В	С	D	E	F	G	Н	- 1	J	K	L	M	
1 2 3 4		Note: Hi	ghest Perfo	orming (H	lPerf) and I	ligh Progress (H	HProg) schools	are Reward	schools un	der the ESE	A Flexibility \	Waiver		
5						Reward Scho Performing & F	ools (Highest High Progress)		EM		нѕ			
6		BEDS_ CD	NAME	DBEDS	DNAME	Elementary Middle (EM)	High School (HS)	EM - AYP 2009-10	EM - AYP 2010-11	EM - Made AYP for Both Years	HS - AYP 2009-10	HS - AYP 2010-11	HS - Made AYP for Both Years	
7			School1		District1		HPerf				Yes	Yes	Yes	
8			School2		District1	HProg		Yes	Yes	Yes				
9			School3		District1	HPerf		Yes	Yes	Yes				
10			School4		District1		HProg	Yes	Yes	Yes	Yes	Yes	Yes	
11			School5		District1			Yes	Yes	Yes				
12			School6		District1			Yes	Yes	Yes				
13			School7		District1			Yes	No	No			No	
14			School8		District1		HProg				Yes	Yes	Yes	
15			School9		District1		HPerf				Yes	Yes	Yes	
16			School10		District1			No	No	No			No	

ESEA Waiver Data Dictionary File

This file provides descriptions to the data elements used in the various identification files, and the District SGP files.

	Α	В	C									
1												
2	Note: This	sheet has the data dictionary for the fol	owing data files. Scroll down to navigate.									
3												
4		ntability Status for 2012-13										
5		Schools Identification										
6		Districts Identification										
7	_	Charters Identification										
8	_	Schools Identification Lowest Achieving										
9		Schools Identification Below Cutpoints										
10		d Schools Identification										
	8. District	t SGP File										
12												
13		1. Data Dictiona	ry for the file Accountability Status for 2012-13									
14												
15	Column Label	Variable Name	Variable Description									
16	В	BEDS	School's 12 digit BED's code from SIRS									
17	С	NAME	School/District Name									
18	D	DBEDS	District's 12 digit BED's code from SIRS									
19	E	DNAME	District Name									
20	F	2012-13 Accountability Status	Accountability status for 2012-13 for School/District									
		Number of Focus schools in the										
21	G	identified Focus district	Number of schools the district has to identify as Focus schools									
22	Н	Title I 11-12	2011-12 Title I status									
			Schools indicated with "Choice" has to offer public school choice if the school is in									
23		Choice*	Title I status for 2012-13.									
24												

Submitting an Appeal for the District & School Accountability Status

To appeal an accountability determination for the 2012–13 school year, districts must submit a complete, signed, and dated 2012–13 Appeal Form for School and District Accountability Status, with all required supporting evidence. The form may be downloaded at: http://www.p12.nysed.gov/accountability/ESEAMaterials.html.

Districts must submit the appeal by <u>July 20, 2012</u>.

Submitting an Appeal for the District & School Accountability Status

The form may be downloaded at: http://www.p12.nysed.gov/accountability/ESEAMaterials.html.

District Name:										
District BEDS Code:										
Please provide the school details and check the accountability status and the reason(s) for your appeal. If the appeal is for multiple schools, please use a separate form for each school. Attach any data and/or supporting material to this form. Must be submitted via e-mail to accountinfo@mail.nysed.gov by July 20, 2012.										
School Name:										
BEDS Code:			Title I Non-Title I							
2012-13 Accountability S	tatus	Reason	Reason for Appeal							
□ Focus School			4 Year Graduation Rate is 60% or above (for Priority HS identified for graduation rate only)							
□ Priority School			□ Extenuating or Extraordinary Circumstances □ Data Issue							
☐ Focus District (check if the appeal is regarding the District's status)			□ Other (e.g., school closure)							
Please explain briefly the r	Please explain briefly the rationale for this appeal (use additional sheets if necessary).									

2012-2013 Focus School Selection Form

The form may be downloaded at: http://www.p12.nysed.gov/accountability/ESEAMaterials.html.

Each year, the district will be provided a new rank ordering of the schools in the district based on the performance of the district's accountability groups, and may choose to continue to serve the school(s) identified in 2011–12 or use the new lists to identify new schools within the district on which to focus.

District Name:

District Name.									
	•	the district's choice. Instructions to comple the "FocusSchoolsIdentification.xls" file in t							
Option 1 – List A Based on count of non- proficient/non-graduate student results.	Option 2 – List B Based on percentage of non- proficient/non-graduate student results.	Option 3 – District Recommended List Provide the district's recommended school list and justification in the table below.	Option 4 – All Schools District will identify all its schools as Focus Schools.						
		cus Schools List for 2012-13 neets if necessary)							
School Name	BEDS Code	Justification							

District BEDS Code:

*Superintendent or NYC Chancellor's signature required for certification.

Note: Charter Schools will not need to complete this form.

For Further Information about Focus Districts, Focus Schools and Priority Schools, Please Email:

eseathnktank@mail.nysed.gov

To view the technical documentation on the identification of Focus Districts, Focus Schools, Priority Schools and Reward Schools, please visit:

http://p12.nysed.gov/accountability/ESEAMaterials.html

To view past webinars regarding the ESEA waiver, please visit:

http://www.p12.nysed.gov/esea-waiver/