280501-06-0000

# The New York State School District Report Card for North Shore Central School District

An Overview of Academic Performance



February 2000



The University of the State of New York The State Education Department

March 6, 2000

### THE UNIVERSITY OF THE STATE OF NEW YORK **Regents of The University**

CARL T. HAYDEN, <i>Chancellor</i> , A.B., J.D DIANE O'NEILL MCGIVERN, <i>Vice Chancellor</i> , B.S.N., M.A., Ph.D	Staten Island
J. EDWARD MEYER, B.A., LL.B.	
ADELAIDE L. SANFORD, B.A., M.A., P.D.	
SAUL B. COHEN, B.A., M.A., Ph.D.	New Rochelle
JAMES C. DAWSON, A.A., B.A., M.S., Ph.D.	Peru
ROBERT M. BENNETT, B.A., M.S.	Tonawanda
ROBERT M. JOHNSON, B.S., J.D.	•
ANTHONY S. BOTTAR, B.A., J.D.	Syracuse
MERRYL H. TISCH, B.A., M.A.	New York
HAROLD O. LEVY, B.S., M.A. (Oxon.), J.D.	New York
ENA L. FARLEY, B.A., M.A., Ph.D.	Brockport
GERALDINE D. CHAPEY, B.A., M.A., Ed.D.	Belle Harbor
RICARDO E. OQUENDO, B.A., J.D.	Bronx
ELEANOR P. BARTLETT, B.A., M.A.	Albany
ARNOLD B. GARDNER, B.A., LL.B	Buffalo

### President of The University and Commissioner of Education

**RICHARD P. MILLS** 

**Chief Operating Officer RICHARD H. CATE** 

Deputy Commissioner for Elementary, Middle, Secondary and Continuing Education JAMES A. KADAMUS

**Coordinator, Facilities, Management and Information Services** CHARLES SZUBERLA

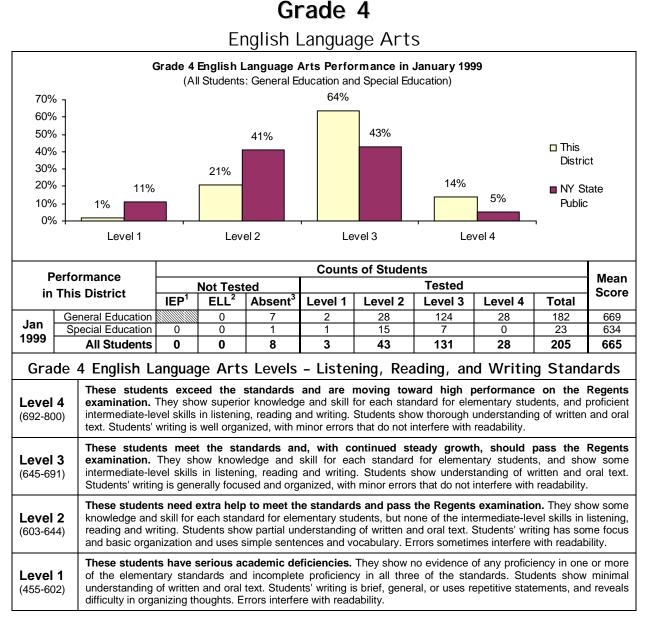
#### **Coordinator, Information, Reporting and Technology Services** MARTHA P. MUSSER

The State Education Department does not discriminate on the basis of age, color, religion, creed, disability, marital status, veteran status, national origin, race, gender, genetic predisposition or carrier status, or sexual orientation in its educational programs, services and activities. Portions of this publication can be made available in a variety of formats, including Braille, large print or audiotape, Inquiries concerning this policy of nondiscrimination should be directed to the upon request. Department's Office for Diversity, Ethics, and Access, Room 152, Education Building, Albany, N.Y.

Please address all correspondence about this report that is not related to data corrections to:

e-mail: **<u>RPTCARD@mail.nysed.gov</u>** 

School Report Card Coordinator Information, Reporting, and Technology Services Team Room 863 Education Building Annex New York State Education Department Albany, NY 12234



#### Performance of English Language Learners (ELL)

English language learners (ELL), formerly referred to as limited English proficient (LEP), are students for whom English is a second language. Schools assist these students in learning English so they can participate effectively in the academic program. ELL students without sufficient proficiency in English are not required to take the grade 4 ELA test.<sup>2</sup> Their progress in learning English is measured, using standardized tests, and reported.

Grade 4	English Proficiency Below Effective Participation Level	Making Appropriate Progress	
January 1999	0	0	

1 These students with disabilities were exempt from this test because of their disability. This exemption is stated in their Individualized Educational Program (IEP).

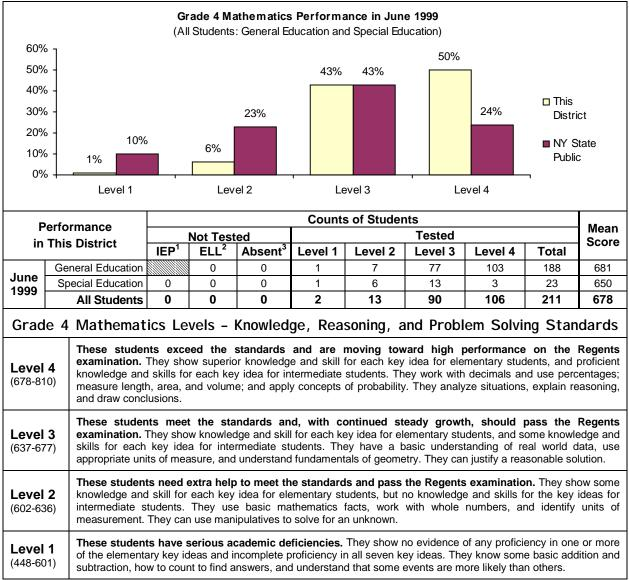
2 These students were not required to take the grade 4 ELA test because they were English Language Learners (ELL) who perform below the 30<sup>th</sup> percentile on another appropriate English reading assessment. Other grade 4 ELL students must take this test.

3 These students were enrolled at the time of testing, but were not present to complete some part of the ELA assessment.

# To protect student confidentiality, the pound character (#) appears when fewer than five students in a group were tested. If fewer than five were tested in one subgroup, then counts appear only in the "All Students" category.

## Grade 4

### Mathematics

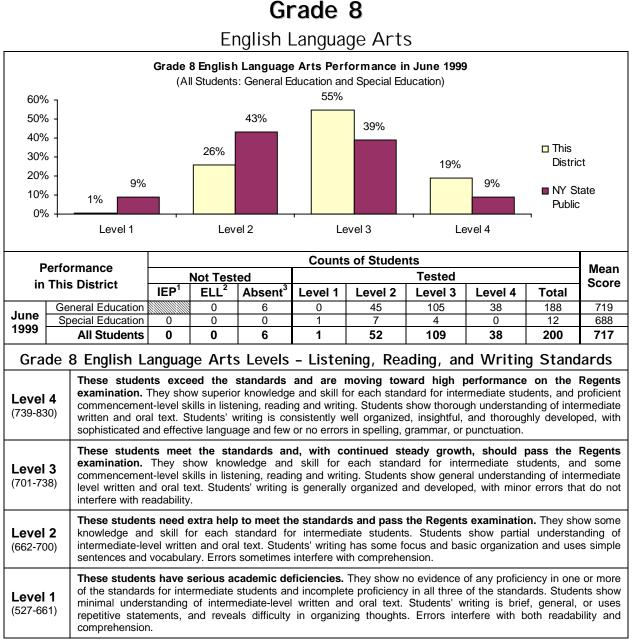


<sup>1</sup> These students with disabilities were exempt from this test because of their disability. This exemption is stated in their Individualized Educational Program (IEP).

<sup>2</sup> These students were not required to take this test because they were English language learners (ELL) who performed below the 30<sup>th</sup> percentile on an appropriate English reading assessment and there was no test form available in their native language. Other ELL students must take this test, but may take an alternative language form if such is available.

<sup>3</sup> These students were enrolled at the time of testing, but were not present to complete some part of the mathematics assessment.

<sup>#</sup> To protect student confidentiality, the pound character (#) appears when fewer than five students in a group were tested. If fewer than five were tested in one subgroup, then counts appear only in the "All Students" category.



#### Performance of English Language Learners (ELL)

English language learners (ELL), formerly referred to as limited English proficient (LEP), are students for whom English is a second language. Schools assist these students in learning English so they can participate effectively in the academic program. ELL students without sufficient proficiency in English are not required to take the grade 4 ELA test.<sup>2</sup> Their progress in learning English is measured, using standardized tests, and reported.

Grade 8	English Proficiency Below Effective Participation Level	Making Appropriate Progress	
June 1999	0	0	

1 These students with disabilities were exempt from this test because of their disability. This exemption is stated in their Individualized Educational Program (IEP).

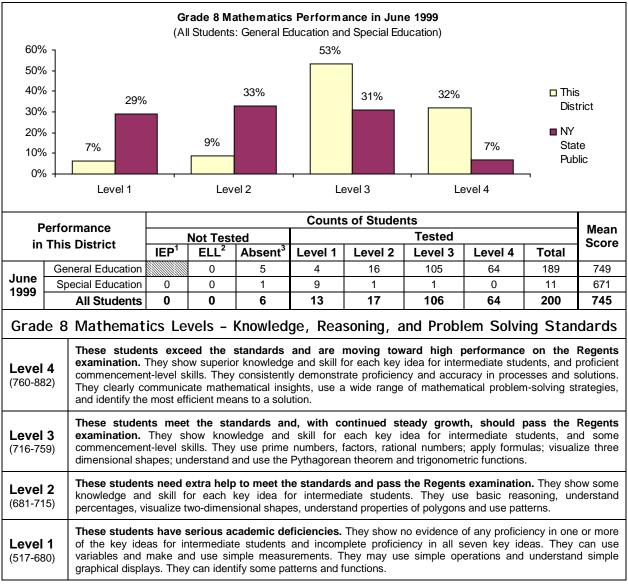
3 These students were enrolled at the time of testing, but were not present to complete some part of the ELA assessment.

<sup>2</sup> These students were not required to take the grade 4 ELA test because they were English Language Learners (ELL) who performed below the 30<sup>th</sup> percentile on another appropriate English reading assessment. Other grade 4 ELL students must take this test.

<sup>#</sup> To protect student confidentiality, the pound character (#) appears when fewer than five students in a group were tested. If fewer than five were tested in one subgroup, then counts appear only in the "All Students" category.

## Grade 8

### Mathematics



<sup>1</sup> These students with disabilities were exempt from this test because of their disability. This exemption is stated in their Individualized Educational Program (IEP).


<sup>2</sup> These students were not required to take this test because they are English language learners (ELL) who perform below the 30<sup>th</sup> percentile on an appropriate English reading assessment and there was no test form available in their native language. Other ELL students must take this test, but may take an alternative language form if such is available.


<sup>3</sup> These students were enrolled at the time of testing, but were not present to complete some part of the mathematics assessment.

<sup>#</sup> To protect student confidentiality, the pound character (#) appears when fewer than five students in a group were tested. If fewer than five were tested in one subgroup, then counts appear only in the "All Students" category.

### **Cohort Performance**

This cohort includes all students enrolled in this district in June 1999 who first entered grade 9 in September 1996. General education students in this cohort must pass the Regents English examination to earn a high school diploma.<sup>1</sup> Special education students who do not pass the Regents English examination may meet this graduation requirement by passing the Regents Competency Tests in both reading and writing. Students in this cohort are not required to pass a Regents mathematics examination to earn a local diploma.





<sup>&</sup>lt;sup>1</sup> Students who score 55 to 64 may earn a local diploma with the approval of the local school board. Only the highest score of each student is counted, regardless of how many times or in which years the student may have taken the examination.

<sup>#</sup> To protect student confidentiality, the pound character (#) appears when there are fewer than five students in a group. If fewer than five special-education students were reported, then counts appear only in the "General-Education" category.

## **School District Profile**

Organizat 1998-99	ion	School Staff (both full- and part-time)			
Grade Range	Student Enrollment	Count of Teachers	Count of Other Professionals	Count of Paraprofessionals	
K-12	2,431	220	38	64	

Public Total Expenditure per Pupil	1997-98
This School District	\$16,598
New York State	\$9,810

District Student Enrollment					
Grade Levels	October 1998	Grade Levels	October 1998		
Pre-Kindergarten	0	Grade 7	148		
Kindergarten	186	Grade 8	200		
Grade 1	230	Grade 9	141		
Grade 2	192	Grade 10	163		
Grade 3	227	Grade 11	139		
Grade 4	212	Grade 12	184		
Grade 5	193	Ungraded Elementary with Disabilities	0		
Grade 6	216	Ungraded Secondary with Disabilities	0		

Student Demographics	1996-97		1997-98		1998-99		
	Count	Percent	Count	Percent	Count	Percent	NY Statewide Public Percent
English Language Learners	41	1.8%	41	1.7%	42	1.7%	7.5%
Eligible For Free Lunch	82	3.5%	80	3.3%	71	2.9%	38.5%

Need / Resource Capacity Group

The Education Department groups school districts for policy analysis based on certain demographic factors. This is a school district with low student needs in relation to district resource capacity.

